PONDJET



PondJet with PondJet-Nozzle

Schaumsprudler 35-10 E

| | Fresh Water | Pool Water | Sea Water | 220-240 V | 400 V | 110-120 V | 50 Hz | 60 Hz | 12 V AC | 24 V DC | DMX | DMX/ RDM | Plug and Spray |
|-------------------|----------------|---------------|--------------|------------|------------|------------|------------|-------|------------|------------|------------|-------------|-------------------|
| PondJet Eco 57704 | | \bigcirc | \bigcirc | | \bigcirc | \bigcirc | | | \bigcirc | \bigcirc | \bigcirc | \bigcirc | \frown |
| PondJet 54019 | | \bigcirc | \bigcirc | \bigcirc | \bigcirc | | \bigcirc | | \bigcirc | \bigcirc | \bigcirc | \bigcirc | \bigcirc |

PONDJET / PONDJET ECO

Thanks to the PondJet floating fountain pump, decorative fountains can easily and quickly be achieved without any complex installation.

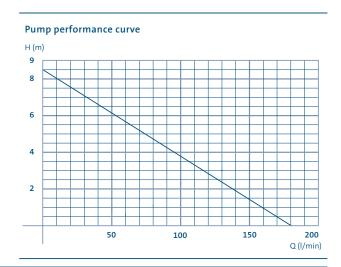
Neither the depth of the water, nor a pond base that is very dirty or difficult to access are of significance here. Perfect for use at short notice.

INNOVATION - MADE BY OASE NEW

PondJet Eco

Product characteristics at a glance

- Ready-to-connect complete aggregate, consisting of pump, float element, and PondJet-nozzle with 1"-thread
- Clearly structured fountain height and spray diameter of 3 metres
- Minimum water depth in clear water is 1 m; for a muddy pond floor the minimum depth is 1.5 m
- Lighting set and additional nozzle patterns are available as accessories







PondJet-nozzle with 1" thread, cover plate and plug. The 1" thread allows 25 mm / 1" fountain attachments to be attached on the multifunction nozzle of the PondJet.



1"-thread with nozzle Here, as an example with a mounted Schaumsprudler 35-10E.



Dynamic function The dynamic function can be activated by a switch. Thus attractive water patterns with different fountain heights are produced. This function enables an average reduction in power consumption of 105 W.



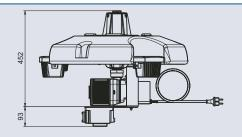
Connection possibility for the underwater transformer of the lighting set available as an accessory.

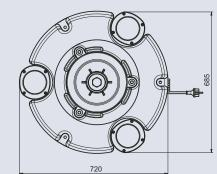


Accessories: Illumination set and fountain attachments The optional LunAqua 10 spotlight set wonderfully illuminates water patterns. Additional fountain attachments are available.

| Accessories (must be ordered separately) | Order no. |
|--|-----------|
| Schaumsprudler 35-10 E (see page 64) | 50986 |
| Vulcan 43-3 Silver (see page 59) | 50766 |
| Illumination Set PondJet (see page 86) | 57083 |
| LED-floating fountain illumination white (see page 86) | 42637 |

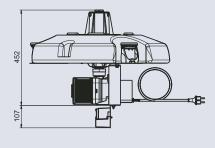
| PondJet Eco | | |
|--------------------------|--------------------|---------------------|
| Dimensions (Ø x H) | [mm] | 670 x 540 |
| Rated voltage | [V/Hz] | 220 - 240 / 50 / 60 |
| Power consumption | [W] | 190 |
| Flow rate max. | [l/min.] | 180 |
| Flow rate max. | [l/h] | 10800 |
| Head height max. | [m] | 8.5 |
| Pressure-side connection | [inch] | 1 |
| Spray height | [m] | 3.0 |
| Filter surface area | [cm ²] | 420 |
| Cable length | [m] | 20.0 |
| Weight | [kg] | 15.20 |
| Order no. | | 57704 |

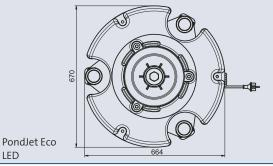






LED





| Accessories (must be ordered separately) | Order no. |
|--|-----------|
| Schaumsprudler 35-10 E (see page 64) | 50986 |
| Vulcan 43-3 Silver (see page 59) | 50766 |
| Illumination Set PondJet (see page 86) | 51071 |

| PondJet | | |
|--------------------------|--------|--------------|
| Dimensions (Ø x H) | [ft] | 2.2 x 1.8 |
| Operating voltage | [V/Hz] | 110-120 / 60 |
| Power consumption | [W/A] | 260 / 2.2 |
| Flow rate max. | [gpm] | 40 |
| Flow rate max. | [gph] | 2400 |
| Head height max. | [ft.] | 28 |
| Pressure-side connection | [in.] | 1 |
| Spray height max. | [ft.] | 10 |
| Spray width max. | [ft.] | 10 |
| Cable length | [ft.] | 75 |
| Weight | [lbs.] | 16.8 |
| Order no. | | 54019 |